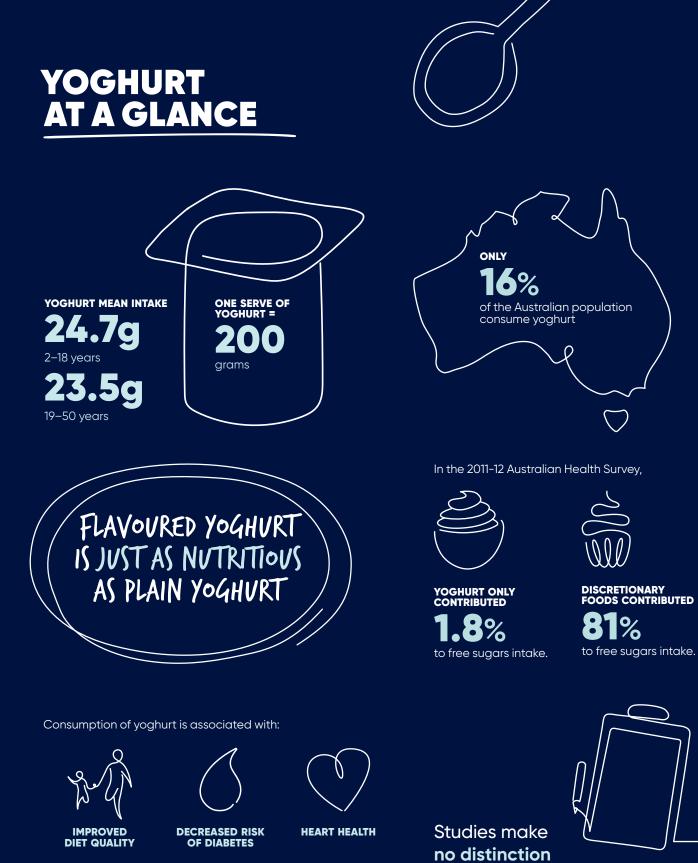


# YOGHURT

### THE SCIENCE BEHIND THE HEALTH BENEFITS



REDUCED RISK OF FRACTURES

GUT HEALTH

HEALTHY WEIGHT

between the heath benefits of flavoured or plain yoghurt, but consistently show favourable associations between yoghurt and positive health outcomes. Yoghurt is a nutrient-rich food that is included in foodbased dietary guidelines across the world.<sup>1-3</sup> Dairy foods, including yoghurt play a role in supporting optimal bone health, as well as reducing risk of heart disease, stroke, hypertension and type 2 diabetes.<sup>1</sup> Unfortunately, our nation's most recent health survey revealed that most Australians are missing out on dairy benefits, with only one in 10 people over the age of two years eating enough dairy for optimal health. The average intake of dairy foods is only 1.5 serves per day, which is well below the minimum recommended intake for all population groups.<sup>4</sup>

Dairy foods are the number one source of calcium in the diet<sup>5</sup>, however low intakes mean Australians are not meeting recommended intakes of this critical nutrient and putting their bone health at risk.<sup>6,7</sup>

The 2011-2012 Australian Health Survey revealed only 16 per cent of Australians consumed yoghurt on the day of the survey, which accounted for 7.8 per cent of total dairy intake and provided slightly less than five per cent of total calcium intake of survey respondents.<sup>5</sup> These figures highlight an opportunity to increase yoghurt consumption as a way of meeting daily dairy recommendations.

Yoghurt is often labelled a 'superfood' for its nutrient density and its role in promoting gut health due to its bacterial content. It also plays a role in weight management as a result of its high protein content impacting satiety and muscle mass. Despite these benefits, concerns have been raised about sugar content in flavoured varieties. However, both plain and flavoured yoghurt varieties have the same health benefits and are part of the five food groups that the Australian Dietary Guidelines recommend in the everyday diet of all Australians.<sup>1</sup>

Dairy Australia is the national services body for the dairy industry. This report, prepared by health professionals at Dairy Australia, aims to bring together the most up-to-date and emerging research around the health benefits of yoghurt. It draws from the latest evidence from around the globe to help health professionals and policymakers to understand the unique health benefits of this ancient fermented dairy food, and to encourage all Australians to enjoy plain and flavoured yoghurt varieties as part of a balanced diet.

# WHAT IS YOGHURT?

Yoghurt is an ancient, traditional food that has been a part of the human diet for thousands of years. The word 'yoghurt' itself comes from Turkish, meaning 'curdled' or 'thickened milk', which is what happens to milk during yoghurt production.



Yoghurt is defined by Food Standards Australia New Zealand as "a fermented milk where the fermentation has been carried out with lactic acid producing microorganisms".<sup>8</sup> Yoghurt is made when a bacteria starter culture (most commonly lactobacillus and bifidobacterium) is added to pasteurised milk. Lactic acid is produced, which ferments and thickens the milk, creating the distinctive mouth-feel, acidity, taste and aroma of yoghurt. For a product to be labelled yoghurt it must also have a pH below 4.5, contain at least 10<sup>6</sup> cfu/g<sup>\*</sup> microorganisms, and 3g/100g of protein.

There are a number of different yoghurts available in the Australian marketplace including Greek yoghurts, set yoghurts and stirred yoghurts. To offset its natural sourness, yoghurt can be flavoured with fruit purees, honey, sugar or other sweeteners (including sugar substitutes such as stevia). Some yoghurts may also contain added starch, cream, pectin or gelatin, which is added during production in order to enhance the thickness and creaminess of the end product.<sup>9</sup>

#### Australian yoghurt varieties



**Set yoghurt:** the mixture of milk and starter culture is poured into containers and incubated without any further stirring. The milk sets and has a characteristic thick texture.



**Stirred yoghurt:** the mixture of milk and starter culture is fermented in a large vat, and continuously stirred to create a creamy texture. Once the fermentation reaches the desired level, the yoghurt is pumped through a cooler to stop fermentation.



**Greek yoghurt:** a denser type of yoghurt that is made by straining whey from the yoghurt curd to give it a thicker and creamier consistency and a distinctive tangy taste.



Flavoured yoghurt: flavoured yoghurt could be a set, stirred or Greek yoghurt. Fruit or other sweeteners can be added as a base or stirred into the yoghurt mixture.

### NUTRITION COMPOSITION

The nutrient composition of yoghurt is based on the milk from which it was derived<sup>10</sup> and can be altered through the source and type of milk, as well as the addition of ingredients such as fruit, sweeteners, stabilisers, colours, flavours, texturisers, and preservatives.<sup>11</sup>

Other factors that can influence yoghurt composition are the species and strains of the bacteria used for fermentation, the temperature and duration of the fermentation process, and storage time.<sup>12</sup> In addition, external environmental factors such as heat, acidic and alkaline settings can interrupt the integrity of the nutrients, modifying the final composition of yoghurt.<sup>13</sup>

As yoghurt is categorised as a nutrient-dense food, many health professionals suggest including yoghurt as part of a healthy diet.<sup>14,15</sup> When it comes to analysing the matrix of nutrients that yoghurt offers, it extends far beyond simply being calcium-rich. Regardless of whether yoghurt is plain or sweetened, all yoghurts provide a high amount of essential macro and micronutrients. 100g of strawberry flavoured yoghurt (regular fat), contains 172mg calcium, 17mg magnesium, 231mg potassium, 135mg phosphorous and 0.52mg zinc. In fact, the concentrations of these minerals are higher in yoghurt compared with milk by nearly 50 per cent.<sup>16</sup>

Yoghurt also contains smaller, but consistent amounts of other micro-nutrients including vitamin A, B12, riboflavin, niacin and iodine. Yoghurt is an excellent example of a whole food matrix, where the physical structure of the food delivering a combination of these nutrients as a whole, results in a greater health benefit than what could be achieved from consuming single isolated nutrients.<sup>17,18</sup>

### NUTRIENT DENSITY OF YOGHURT





Calcium	214mg
Magnesium	20mg
Potassium	286mg
Phosphorous	182mg
Zinc	0.7mg

THE (ON(ENTRATIONS OF THESE MINERALS ARE HIGHER IN YOGHVRT (OMPARED WITH MILK BY NEARLY 50 PER (ENT /

# **FLAVOURED YOGHURT**

#### The Australian yoghurt landscape

The 2011-12 Australian Health Survey showed 76 per cent of all yoghurt consumed in Australia was flavoured.<sup>5</sup> In 2018-19, plain varieties represented 51 per cent of total yoghurt sales, with sweetened varieties representing a smaller share at 28.7 per cent.<sup>6</sup> Consumption of plain varieties of yoghurt has increased by 39.6 per cent since 2012-13,<sup>20</sup> while sales of flavoured yoghurt decreased by 10.2 per cent. This trend may be driven by increasing consumer interest in added sugar, with 57 per cent of Australian adults agreeing that there is too much sugar in yoghurt.<sup>21</sup>

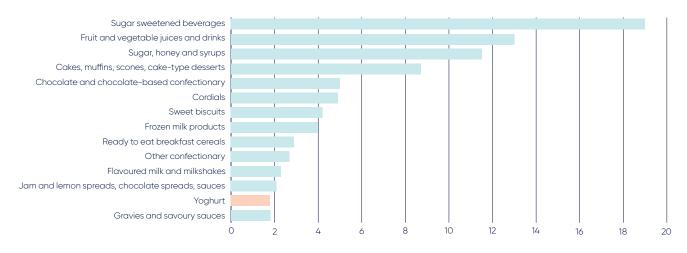
## Yoghurt's contribution of sugar in the Australian diet

The 2011–12 Australian Health Survey showed Australians consumed an average of 60g of free sugars per day (or 14 teaspoons).<sup>†</sup> Discretionary foods contributed 81 per cent of free sugars and yoghurt provided as little as 1.8 per cent, as seen in Figure 1.<sup>22</sup>

#### Why add sugar to yoghurt?

In flavoured yoghurts, sugar and other sweeteners are not just added for the purpose of sweetening, but for a range of other functional properties. These include texture, viscosity and stabilisation.<sup>23,24</sup> Sugar in dairy foods has also been shown to increase consumption, particularly in children, adolescents and the elderly.<sup>25-27</sup> These are key age groups where sufficient calcium intake is a high priority to build and maintain peak bone mass. Yoghurt is a high calcium, nutrient dense food, and the addition of fruits, flavours and sugar may improve the aroma, texture, colour and flavour of the products.

The nutrient matrix of yoghurt is often overlooked and flavoured yoghurt may be perceived to act simply as a carrier of added sugars and have a negative impact on diet quality. In fact, the opposite has been demonstrated in a number of global studies where dairy foods such as flavoured yoghurt improved overall diet quality.<sup>28-32</sup> **A review of the evidence on sugar intakes and health outcomes commissioned by the NSW Ministry of Health found no evidence to suggest limiting nutritious foods in the diet that contain added sugar, such as flavoured yoghurt.**<sup>33</sup>



#### Figure 1 Various free sugar contributors to the Australian diet

† Free sugars: Added sugars and those found in honey and fruit juice

- Intrinsic sugars: The sugar naturally found in foods like dairy, fruits and vegetables
- Using sales data in the absence of current nationally representative food intake data <sup>22</sup>

#### **DID YOU KNOW?**

There is an increasing number of no added sugar and reduced sugar yoghurt varieties in Australian supermarkets. Sugar replacements tend to be added in very small quantities and therefore do not contribute the same texture solids, making stabilisation more challenging. When sugar is reduced, total solids are also reduced which then need to be increased with either a filler, such as hydrocolloids, or an increase in existing ingredients.

#### ENERGY

In the 2011-12 Australian Health Survey, yoghurt intake only contributed an average of 90kJ to daily energy intake in Australians, which equates to one per cent of energy intake for an 8,700kJ average adult diet.<sup>34</sup> The mean daily energy intake from flavoured yoghurt was also very low at 64.9kJ. In contrast, muffins and cakes contributed an average of 300kJ to daily energy intake.

Yoghurt may play a role in reducing energy intake due to its low energy density, which can aid weight loss.<sup>29</sup> Yoghurt seems to be able to provide satiety (linked to protein content) and possibly decrease the urge to snack in between meals, thus lowering the overall daily energy intake.<sup>35</sup>

#### PROTEIN

Yoghurt is considered a high-quality protein with a full array and sufficient amounts of the essential amino acids that are required by the body.<sup>36</sup> The proteolytic bacteria activity (that occurs during fermentation) releases peptides and branched chain amino acids, specifically isoleucine, valine and leucine, which play an important role in protein synthesis and satiety and may assist with weight management.<sup>35, 37, 38</sup> Dairy sourced proteins have been proposed to assist calcium absorption<sup>39</sup> and play a role in the metabolism of muscle mass, thus improving muscle strength.<sup>40</sup>

#### FAT AND SATURATED FAT

The Heart Foundation has recently updated their position statement on dairy and have removed their restriction on full fat dairy products for the general population, as dairy fat appears to act differently on lipid metabolism compared to other dietary sources of saturated fat.<sup>41</sup> After reviewing all the available evidence, the Heart Foundation concluded that 'there is not enough evidence to recommend fat modification (i.e. full fat over reducedfat products, or reduced-fat over full fat products) for the general population'.<sup>42</sup>

There is substantial scientific evidence to show that unlike saturated fat from other animal products, consumption of saturated fat from dairy foods such as yoghurt is not associated with the risk of heart disease.<sup>43</sup>

#### CALCIUM

When it comes to micronutrients like calcium, it's not only the amount found in foods that is important, but also the bioavailability. Yoghurt, like other dairy products, is high in calcium that is easily absorbed in the gut<sup>48</sup>, whereas calcium from other sources (e.g. legumes, nuts, vegetables), is not as easily absorbed due to the high content of fibre.<sup>49</sup>

### YOGHURT (PER 100G)

	Plain Regular fat	Plain Reduced Iow-fat
Energy (kJ)	416	296
Protein (g)	5.2	7.6
Fat (g)	6.4	1.2
Saturated fat (g)	4.1	0.8
Carbohydrate (g)	5.7	6.9
Total sugar (g)	5.0	4.6
Lactose (g)	4.7	4.5
Free sugar (g)	0.0	0.0
Calcium (mg)	160	199

# YOGHURT (PER 100G)

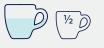
	Flavoured Regular fat	Flavoured Reduced low-fat
Energy (kJ)	509	306
Protein (g)	5.4	6.2
Fat (g)	5.2	1.5
Saturated fat (g)	3.3	1.0
Carbohydrate (g)	13.2	11.3
Total sugar (g)	11.6	9.4
Lactose (g)	4.7	4.5
Free sugar (g)	6.9	4.9
Calcium (mg)	153	176

Source: Internal analysis of all yoghurt varieties in Australian supermarkets. Data is based on average values across a number of brands, as sourced from product information labels or brand websites at a single point in time (September 2019). Values based on a range of yoghurts including Greek-style, organic, pot-set, no added sugar, lactose free and kids varieties.



#### CALCIUM EQUIVALENTS (AMOUNT AND BIOAVAILABILITY)











CHICKPEAS





BROCCOLI





Bioavailable calcium absorbed Sources 16, 19. All figures are approximate

#### CARBOHYDRATE

Yoghurt, like other dairy products, contains different types of carbohydrates including lactose, glucose, galactose and oligosaccharides. Lactose is broken down and used as an energy substrate by microorganisms present in yoghurt. The European Food Safety Authority (EFSA) published a document in 2010 that compiled a total of 14 studies, 13 of which showed that yoghurt consumption improves lactose digestion and alleviates the symptoms of lactose intolerance, indicating a cause-and-effect relationship between yoghurt consumption and improved lactose digestion.<sup>44</sup> This area of research is discussed further in the section on gut health and digestion.

#### SUGAR

Flavoured yoghurts may have added sugar to improve texture and taste and meet consumer demand for palatability. In a study comparing isovolumetric amounts (250g) of plain yogurt, plain yogurt with honey, strawberry yoghurt, skim milk and orange juice as mid-morning snacks on food intake, satiety, and glycemia, strawberry yoghurt was rated more palatable than plain yogurt and did not negatively impact glycemic response.<sup>38</sup>

The WHO suggests a healthy diet can include up to 10 per cent of total energy from added sugar.<sup>92</sup> This added sugar can be beneficial when consumed in a food product that is nutrient dense, such as yoghurt. A Dairy Australia analysis of 395 flavoured yoghurt products in the Australian marketplace found they had an average of 11g of total sugar per 100g. Considering yoghurt contains an average of 5g of intrinsic sugar (mainly lactose), only 6g of sugar on average is added, which equates to less than one and a half teaspoons of sugar per 100g.<sup>46</sup>

#### **DID YOU KNOW?**

All yoghurt types contain intrinsic sugar in the form of lactose, at about 5g per 100g of yoghurt<sup>24</sup>, and according to the World Health Organisation (WHO), intrinsic sugars such as lactose that are inherent to dairy foods are not associated with adverse health implications.<sup>92</sup>

#### LOW-FAT

Public Health England compared low fat and regularfat yoghurts to determine if there was any disparity in sugar content, as there is a general preconception that low fat yoghurt may contain increased added sugars to replace fat.<sup>47</sup> It was found that in 65 per cent of the comparisons made, the low or no-fat yoghurt had a lower sugar content than the full fat alternative. A further 18 per cent of reduced-fat options had the same sugar content. This highlights that only a minority of reduced-fat options have increased sugar content, and as can be seen from the most recent analysis of flavoured yoghurts in Australian supermarkets, on average, low fat flavoured yoghurts have less than one teaspoon of added sugar.



# HEALTH BENEFITS



#### **Diet quality**

A recent study in Canada analysed the diets of over 20,000 consumers and **found yoghurt consumers had better diet quality, with higher daily intakes of several key nutrients including carbohydrates, fibre, riboflavin, vitamin C, folate, potassium, iron, magnesium, and calcium, when compared to yoghurt non-consumers.<sup>50</sup> Yoghurt consumption has been associated with higher socio-economic status, reduced sitting time and lower alcohol and fast food intake. In addition, people who regularly consume yoghurt tend to be more physically active and have more informed nutrition knowledge.<sup>51,52</sup>** 

Similar evidence has been shown for children aged 2-18 years, where frequent yoghurt consumption was associated with decreased energy derived from added sugar, and significantly greater consumption of whole fruit, whole grains and milk.<sup>53</sup>

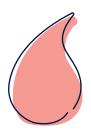


#### Weight

Most of the studies conducted on the effects of yoghurt and weight changes have shown beneficial effects, including lower incidence of overweight and obesity, specifically abdominal obesity and reduced waist circumference.<sup>54-57</sup> **While excessive free sugar intake has been linked with weight gain, a 2017 systematic review of prospective cohort studies showed yoghurt consumption is associated with reduced adiposity.**<sup>58</sup> These findings are consistent with studies conducted in children and adolescents that have found consumption of yoghurt (all types) was associated with lower body fat, lower risk for CVD, and higher cardiorespiratory fitness.<sup>59</sup>

More recent studies have provided additional information on the role of yoghurt in weight management. Mozaffarian et al. studied these relationships in three major American cohorts and found that yoghurt consumption reduced the risk of weight gain. The study also concluded that the consistent consumption of one serving of yoghurt per day showed a protective effect of up to 28 per cent in waist circumference when compared to those who did not consume yoghurt.<sup>60</sup> Furthermore, Wang et al. found that the **consumption of three or more servings of yoghurt per week was directly related to a 50 per cent lower risk of weight gain when compared to those who consumed less than one serving of yoghurt per week.**<sup>61</sup>

This effect may be explained by the protein in yoghurt which aids better appetite control and satiety compared to carbohydrate and fats.<sup>54,55</sup> The major proteins found in yoghurt are whey and casein, which play a part in metabolic regulation by stimulating several hormones that regulates food intake and glucose uptake.<sup>56,57,59</sup>



#### Diabetes

Many studies have found a significant negative association between yoghurt consumption and type-2 diabetes (T2D), and just one serve of 125g of yoghurt per week is associated with a 28 per cent decrease in risk of developing T2D.<sup>63-69</sup> According to a meta-analysis, **consumption of 80 to 125g/day of yoghurt per day (both plain and flavoured) resulted in a 14 per cent lower risk in developing T2D**<sup>70</sup>. This finding is in support of other studies, where results have found that all yoghurt types, regardless of fat and sugar content, have been generally associated with a decreased risk of diabetes.<sup>63,68</sup>

A prospective study with a follow-up period of ten years found women who consumed just two servings per week had an 18 per cent reduced risk of the incidence of T2D than those who consumed yoghurt less than once a month.<sup>69</sup> Notably, studies that investigated the longterm consumption of yoghurt found a stronger protective factor, with consumption over ten years leading to an average 24 per cent reduction in the risk of T2D.<sup>64</sup>

An interesting finding in some of these studies was a 40 to 47 per cent decreased risk of developing T2D when yoghurt was substituted for discretionary snack foods such as potato chips, biscuits and chocolate, which indicates that yoghurt is a good practical recommendation as a replacement for less healthy snack foods to reduce diabetes risk.<sup>63,64,68</sup>

The GI values of all yoghurt is generally low, partly due to the low GI of lactose (which is classified as low <55), as well as the protein content reducing the glycemic response.<sup>62</sup> Sweetened yoghurts had an average GI of 41. Therefore, even **flavoured yoghurts with added sugar are unlikely to have a negative impact on glucose control, in part due to yoghurt's high protein and low-GI lactose content**.



#### Gut health and digestion

With the growing interest in diet and gut health, yoghurt and other fermented foods are being studied extensively to determine whether added probiotic bacteria can alter microbiome composition, and whether the production of short chain fatty acids via fermentation can lead to improved gut health.

The research is still emerging, but some studies have shown that the survival rates of some strains of probiotics (lactobacilli and bifidobacterial) may increase when consumed in dairy foods like yoghurt, as casein and fat may help to protect the bacteria as they pass through the upper digestive tract.<sup>71,72</sup>

To see a benefit on the gut microbiome, a key measure of its effectiveness is that the beneficial bacteria must be able to survive the transit through the gastrointestinal system. Studies have investigated the viability of probiotics added to yoghurt and fermented milk, reporting increased recovery of bacteria in fecal samples.<sup>73,74</sup> Another study demonstrated a slight increase in microbial diversity in some individuals after they ate yoghurt<sup>75</sup>, while increases in beneficial gut bacteria (*Bifidobacteria* and *Lactobacilli*) have also been observed with several different types of probiotics.<sup>76</sup> Daily consumption of a probiotic yoghurt is also thought to decrease pathogens in the gut.<sup>77</sup> There are still knowledge gaps in relation to the way fermented dairy products might affect the composition of the intestinal microbiota and the specific health benefits of yoghurt on gut health.

#### Lactose intolerance

One area of yoghurt and gut health that is well established is digestion, in particular for individuals that suffer from lactose intolerance and associated symptoms. The lactose in yoghurt is digested more efficiently than other dairy sources of lactose because the bacteria inherent in yoghurt assist with its digestion.<sup>78</sup> In studies using lactasedeficient individuals, all subjects were found to be free of symptoms after consuming varying amounts of either flavoured or unflavoured yoghurt.79 The lactase within the yoghurt fermenting bacteria survives the acidic conditions of the stomach, as it is physically protected within the bacterial cells, which is facilitated by the buffering capacity of yoghurt. The change in pH as the yoghurt enters the small intestine and a slower gastrointestinal transit time allows the bacterial lactase to be active, digesting the lactose in the yoghurt sufficiently to prevent symptoms in lactose intolerant people.80

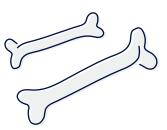


#### Heart health

Dairy saturated fatty acids have previously been suggested as one of the many factors that lead to an increased risk of CVD. However, emerging evidence indicates that not all fats have adverse effects on CVD health. Plasma phospholipid 15:0, a biomarker of dairy fat intake, showed inverse association with the incidence of CVD and CHD<sup>81</sup>, and various cohort studies have found no association between dairy fat and increased risk of heart disease including stroke.<sup>81,82</sup> A meta-analysis by Wu and Sun found evidence for a protective relationship between consumption of yoghurt and heart disease.<sup>83</sup> **The Heart Foundation's recently updated position statement recommends regular-fat or reduced-fat dairy for the general population.**<sup>42</sup>

Fermented dairy foods (including yoghurt) have been promoted as functional foods that carry antihypertensive characteristics, with reduced-fat dairy appearing to exert a stronger effect on lowering the incidence of hypertension compared to regular-fat dairy.<sup>84,85</sup> In addition, following a healthy lifestyle exerts different mechanisms that may reduce the risk of hypertension and CVD. The most recent cross-sectional cohort study found that hypertensive consumers who had milk/yoghurt regularly (>7 servings/week) had healthier lifestyle choices compared to sporadic (<1 serving/week) consumers.<sup>86</sup>

Very few studies have directly evaluated the role of yoghurt on CVD. In a case-control study conducted in Italy, with a sample of 507 cases of myocardial infarction and 478 controls of both genders aged 25-79, it was observed that individuals who consumed yoghurt on a daily basis had a 45 per cent lower risk of myocardial infarction when compared to those who did not.<sup>87</sup>



#### **Bone health**

Yoghurt contains an abundance of essential nutrients important for bone arowth and bone health, most notably calcium. The daily consumption of yoghurt has shown to reduce the risk of fractures and osteoporosis in older adults. In a cohort study, for every unit increase (i.e. increase of one serving per week) in yoghurt intake, there was a 31 per cent decreased risk in developing osteopenia and a 39 per cent decreased risk of being diagnosed as osteoporotic in females, as well as a 52 per cent decreased risk of osteoporosis in males.<sup>88</sup> Other studies showed a protective but non-significant association with high yoghurt intake <sup>89,90</sup>. A recent systematic review and meta-analysis found that in cohort studies, the intake of yoghurt and cheese was inversely associated with hip fracture risk, however due to the limited amount of case-control included in the review, results showed no overall association.<sup>91</sup>

#### SUMMARY

All types of yoghurt, including sweetened varieties, contain essential nutrients, such as protein, calcium, magnesium, potassium, phosphorous, zinc, vitamins A, B12, riboflavin, niacin and iodine. This unique matrix provides greater health benefits than could be gained from individual nutrients.

Yoghurt is a high calcium, nutrient dense food, and the addition of fruits, flavours and sugar improves the aroma, texture, colour and flavour of the products enhancing palatability and increasing average intakes.

Yoghurt only contributes 1.8% of total daily free sugar in the average Australian diet, compared to discretionary foods that contributed 81% of free sugar intakes.

The NSW Ministry of Health have found no evidence to suggest limiting nutritious foods in the diet that contain added sugar, including flavoured yoghurt.

Yoghurt has been shown to have positive health benefits for digestive health, decreased risk of obesity and diabetes and overall diet quality.

### REFERENCES

- 1 National Health and Medical Research Council. Australian Dietary Guidelines Canberra: Commonwealth of Australia; 2013.
- 2 Harvard T.H. Chan. School of Public Health. Healthy Eating Plate & Healthy Eating Pyramid. Harvard. 2015. [Cited 2019 Oct 01]. Available from: http://www.sph.harvard.edu/nutritionsource/pyramid-full-story
- 3 USDA Scientific Report of the 2015 Dietary Guidelines Advisory Committee. Advisory Report to the Secretary of Health and Human Services and Secretary of Agriculture. Washington DC. 2015. [Cited 2019 Oct 01]. Available from: http://health.gov/dietaryguidelines/2015scientific-report/pdfs/scientific-report-of-the-2015-dietaryguidelines-adviso-ry-committee.pdf.
- 4 Australian Bureau of Statistics. 4364.0.55.012. Australian Health Survey: Consumption of food groups from the Australian Dietary Guidelines, 2011–2012. Canberra 2016.
- 5 Australian Bureau of Statistics, Canberra: ABS 2014, Australian Health Survey: Nutrition First Results - Foods and Nutrients, 2011-12. Cat. no. 4364.0.55.007. Accessed 29.09.2019
- 6 Australian Bureau of Statistic, Canberra: ABS; 2015. Australian Health Survey: Nutrition First Results - Foods and Nutrients, 2011-12. Calcium. Cat 4364.0.55.007. Accessed 29.09.2019
- 7 Ebeling P, Daly R, Kerr D, Kimlin M. Building bones throughout life: an evidence-informed strategy to prevent osteoporosis in Australia. Med J Aust. 2013;199(7 Supp):S1.
- 8 Australia New Zealand Food Standards Code. Standard 2.5.3 Fermented milk products. Australia: Food Standards Australia New Zealand. 2016 March.
- 9 Dairy Food Safety Victoria. [Cited 2019 Oct 01]. Available from: https:// www.dairysafe.vic.gov.au/consumers/dairy-foods/yoghurt.
- 10 Haug A, Hostmark AT, Harstad OM. Bovine milk in human nutrition—a review. Lipids Health Dis. 2007 Sep 25;6:25.
- Robinson RK, Tamime AY. Fermented Milks. Blackwell Publishing Ltd; 2007. Chapter 1, Types of Fermented Milks.p. 1–10.
- 12 Adolfsson O, Meydani SN, Russell RM. Yogurt and gut function. Am J Clin Nutr. 2004;80(2):245–56
- 13 Lapointe-Vignola C, Fondation de technologie laitiere du Qubec. Science et technologie du lait: transformation du lait. Presses inter Polytechnique; 2002. 600 p.
- 14 Pei R, Martin DA, DiMarco DM, Bolling BW. Evidence for the effects of yogurt on gut health and obesity. Crit Rev Food Sci Nutr. 2015;57(8):1569–83.
- 15 Tremblay A, Doyon C, Sanchez M. Impact of yogurt on appetite control, energy balance, and body composition. Nutr Rev. 2015 Aug;73 Suppl 1:23–7.
- 16 Food Standards Australia New Zealand. (2011). NUTTAB 2010 Australian Food Composition Tables.
- 17 Thorning TK, Bertram HC, Bonjour J-P, de Groot L, Dupont D, Feeney E, et al. Whole dairy matrix or single nutrients in assessment of health effects: current evidence and knowledge gaps. Am J Clin Nutr. 2017;105(5):1033–45.
- 18 Jean-Michel Lecerf PL. Are the nutrients effects depending from the foods which contain them? The matrix effect. Cahiers de Nutrition et de Dietetique. 2015 Jun;50(3):158–64.
- 19 Adapted from Dairy Farmers of Canada. Calcium and Bioavailability. Available: https://www.dairynutrition.ca/nutrients-in-milk-products/ calcium/calcium-and-bioavailability
- 20 Dairy Australia internal sales data. 2012-2019.
- 21 Dairy Trust Tracker. Lewers Research September 2019.
- 22 Australian Bureau of Statistic, Canberra: ABS; 2015, Australian Health Survey 2011-12 - Consumption of added sugars. Cat 4364.0.55.011. Accessed 29.09.2019
- 23 Popa D, Ustunol Z. Sensory attributes of low fat strawberry yoghurt as influenced by honey from different floral sources, sucrose and highfructose corn sweetener. Int J Dairy Technol. 2011;64(3):451–4.
- 24 Guggisberg D, Piccinali P, Schreier K. Effects of sugar substitution with Stevia, ActilightTM and Stevia combinations or PalatinoseTM on rheological and sensory characteristics of low fat and whole milk set yoghurt. Int Dairy J. 2011;21(9):636–44.
- 25 Barnes DL, Harper SJ, Bodyfelt FW, McDaniel MR. Prediction of Consumer Acceptability of Yogurt by Sensory and Analytical Measures of Sweetness and Sourness. J Dairy Sci. 1991;74(11):3746–54.

- 26 Kalviainen N, Roininen K, Tuorila H. The relative importance of texture, taste and aroma on a yogurt-type snack food preference in the young and the elderly. Food Qual Prefer. 2003;14(3):177–86.
- 27 Thompson JL, Lopetcharat K, Drake MA. Preferences for commercial strawberry drinkable yogurts among African American, Caucasian, and Hispanic consumers in the United States. J Dairy Sci. 2007 Nov;90(11):4974–87.
- 28 Wang H, Livingston KA, Fox CS, Meigs JB, Jacques PF. Yogurt consumption is associated with better diet quality and metabolic profile in American men and women. Nutr Res. 2013; 33(1): 18–26.
- 29 Weaver CM. How sound is the science behind the dietary recommendations for dairy? Am J Clin Nutr. 2014; 99(5 Suppl): 1217S–22S.
- 30 Rangan AM, Flood VM, Denyer G, Webb K, Marks GB, Gill TP. Dairy consumption and diet quality in a sample of Australian children. J Am Coll Nutr. 2012; 31(3): 185–93.
- 31 Webb D, Donovan SM, Meydani SN. The role of yogurt in improving the quality of the American diet and meeting dietary guidelines. Nutr Rev. 2014; 72(3): 180–9.
- 32 Vatanparast H, Islam N, Patil RP, Shamloo A, Keshavarz P, Smith J, Whiting S. Consumption of Yogurt in Canada and Its Contribution to Nutrient Intake and Diet Quality Among Canadians. Nutrients. 2019 May 28;11(6). pii: E1203. doi: 10.3390/nu11061203.
- 33 Boylan S. Sugar Intake and Health Outcomes: A Rapid Evidence Review. Prepared for the Centre for Population Health, NSW Ministry of Health. Sydney; Physical Activity Nutrition Obesity Research Group. 2015.
- 34 Australian Bureau of Statistics. Canberra: ABS; 2016. Australian Health Survey: Australian Health Survey: Consumption of Food Groups from the Australian Dietary Guidelines, 2011-12. Cat 4364.0.55.012. Accessed 29.09.2019
- 35 Douglas SM, Ortinau LC, Hoertel HA, Leidy HJ. Low, moderate, or high protein yogurt snacks on appetite control and subsequent eating in healthy women. Appetite. 2013;60:117–22.
- 36 Dairyfoods.com Making the case for dairy proteins. https://www. dairyfoods.com/articles/93837-making-the-case-for-dairy-proteins Accessed 08.11.2019
- 37 Norton LE, Layman DK. Leucine regulates translation initiation of protein synthesis in skeletal muscle after exercise. J Nutr 2006; 136(2): 533S–537S.
- 38 Panahi S, Tremblay A. The Potential Role of Yogurt in Weight Management and Prevention of Type 2 Diabetes. J Am Coll Nutr. 2016 Nov;35(8):717–31.
- 39 Guéguen L, Pointillart A. The Bioavailability of Dietary Calcium. J Am Coll Nutr. 2000;19(sup2):119S – 136S.
- 40 André M, Éliane P–D, Anne FM. Yogurt: Roles in Nutrition and Impacts on Health. CRC Press; 2017. 192p.
- 41 de Oliveira Otto MC, Nettleton JA, Lemaitre RN, Steffen LM, Kromhout D, Rich SS, et al. Biomarkers of dairy fatty acids and risk of cardiovascular disease in the Multi-ethnic Study of Atherosclerosis. J Am Heart Assoc. 2013 Jul 18;2(4):e000092.
- 42 Heart Foundation of Australia. Dairy Position Statement, https://www. heartfoundation.org.au/images/uploads/publications/Nutrition\_ Position\_Statement\_-\_DAIRY.pdf. Accessed 30.09.2019
- 43 Chen M, Li Y, Sun Q, Pan A, Manson JE, Rexrode KM, et al. Dairy fat and risk of cardiovascular disease in 3 cohorts of US adults. Am J Clin Nutr. 2016.
- 44 European Food Safety Authority. Scientific Opinion. Scientific Opinion on the substantiation of health claims related to live yoghurt cultures and improved lactose digestion (ID 1143, 2976) pursuant to Article 13(1) of Regulation (EC) No 1924/2006. EFSA Panel on Dietetic Products, Nutrition and Allergies (NDA). European Food Safety Authority, Parma, Italy. EFSA Journal 2010; 8(10): 1763.
- 45 World Health organisation. Sugar intakes for adults and children. World Health Organisation; 2018
- 46 Dairy Australia Internal analysis of all yoghurt varieties in Australian supermarkets. September 2019
- 47 Tedstone A, Allen R. Sugar Reduction: The evidence for action. Annexe 5: Food supply. Public Health England; 2015 [cited 2019 Oct 10]. Available from: https://assets.publishing.service.gov.uk/government/ uploads/system/uploads/attachme nt\_data/file/470176/Annexe\_5.\_ Food\_Supply.pdf.
- 48 Rizzoli R. Dairy products, yogurts, and bone health. Am J Clin Nutr. 2014 May;99(5 Suppl):1256S 62S.

- 49 National Health and Medical Research Council. Nutrient Reference Values for Australia and New Zealand: calcium.
- 50 Vatanparast H, Islam N, Patil RP, Shamloo A, Keshavarz P, Smith J, Whiting S. Consumption of Yogurt in Canada and Its Contribution to Nutrient Intake and Diet Quality Among Canadians. Nutrients. 2019 May 28;11(6). pii: E1203. doi: 10.3390/nu11061203.
- 51 D'Addezio L, Mistura L, Sette S, Turrini A. Sociodemographic and lifestyle characteristics of yogurt consumers in Italy: Results from the INRAN-SCAI 2005-06 survey. Med J Nutrition Metab. 2015;8(2):119–29.
- 52 Sayón-Orea C, Bes-Rastrollo M, Martí A, Pimenta AM, Martín-Calvo N, Martínez- González MA. Association between yogurt consumption and the risk of metabolic syndrome over 6 years in the SUN study. BMC Public Health. 2015 Feb 21;15:170.
- 53 Zhu Y, Wang H, Hollis JH, Jacques PF. The associations between yogurt consumption, diet quality, and metabolic profiles in children in the USA. Eur J Nutr. 2014;54(4):543–50.
- 54 Vergnaud A-C, Péneau S, Chat-Yung S, Kesse E, Czernichow S, Galan P, et al. Dairy consumption and 6-y changes in body weight and waist circumference in middle-aged French adults. Am J Clin Nutr. 2008 Nov;88(5):1248–55.
- 55 Martinez-Gonzalez MA, Sayon-Orea C, Ruiz-Canela M, de la Fuente C, Gea A, Bes- Rastrollo M. Yogurt consumption, weight change and risk of overweight/obesity: the SUN cohort study. Nutr Metab Cardiovasc Dis. 2014 Nov;24(11):1189–96.
- 56 Santiago S, Sayón-Orea C, Babio N, Ruiz-Canela M, Martí A, Corella D, et al. Yogurt consumption and abdominal obesity reversion in the PREDIMED study. Nutr Metab Cardiovasc Dis. 2016 Jun;26(6):468–75.
- 57 Zemel MB, Richards J, Mathis S, Milstead A, Gebhardt L, Silva E. Dairy augmentation of total and central fat loss in obese subjects. Int J Obes . 2005 Apr;29(4):391–7.
- 58 Carmen Sayon-Orea et al. Associations between Yogurt Consumption and Weight Gain and Risk of Obesity and Metabolic Syndrome: A Systematic Review. Adv Nutr Jan 17;8(1):146S - 154S. doi:10.3945/an.115.011536.
- 59 Moreno LA, Bel-Serrat S, Santaliestra-Pasías A, Bueno G. Dairy products, yogurt consumption, and cardiometabolic risk in children and adolescents. Nutr Rev. 2015 Aug;73 Suppl 1:8–14.
- 60 Mozaffarian D, Hao T, Rimm EB, Willett WC HF. Changes in Diet and Lifestyle and Long-Term Weight Gain in Women and Men. N Engl J Med. 2011; 364(25): 2392–404.
- 61 Wang H, Troy LM, Rogers GT, Fox CS, McKeown NM, Meigs JB, et al. Longitudinal association between dairy consumption and changes of body weight and waist circumference: the Framingham Heart Study. Int J Obes (Lond). 2014; 38(2): 299–305.
- 62 Wolever TMS. Yogurt Is a Low–Glycemic Index Food. J Nutr. 2017;147(7):1462S 1467S.
- 63 Diaz-López A, Bulló M, Martínez-González MA, Corella D, Estruch R, Fitó M, et al. Dairy product consumption and risk of type 2 diabetes in an elderly Spanish Mediterranean population at high cardiovascular risk. Eur J Nutr. 2015;55(1):349–60.
- 64 O'Connor LM, Lentjes MAH, Luben RN, Khaw K-T, Wareham NJ, Forouhi NG. Dietary dairy product intake and incident type 2 diabetes: a prospective study using dietary data from a 7-day food diary. Diabetologia. 2014 May;57(5):909–17.
- 65 Kirii K, for the Japan Public Health Center-based Prospective Study Group, Mizoue T, Iso H, Takahashi Y, Kato M, et al. Calcium, vitamin D and dairy intake in relation to type 2 diabetes risk in a Japanese cohort. Diabetologia. 2009;52(12):2542–50.
- 66 Tian S, Xu Q, Jiang R, Han T, Sun C, Na L. Dietary Protein Consumption and the Risk of Type 2 Diabetes: A Systematic Review and Meta-Analysis of Cohort Studies. Nutrients. 2017 Sep 6;9(9).
- 67 Salas-Salvadó J, Guasch-Ferré M, Díaz-López A, Babio N. Yogurt and Diabetes: Overview of Recent Observational Studies. J Nutr. 2017 Jul;147(7):1452S – 1461S.
- 68 Chen M, Sun Q, Giovannucci E, Mozaffarian D, Manson JE, Willett WC, et al. Dairy consumption and risk of type 2 diabetes: 3 cohorts of US adults and an updated meta- analysis. BMC Med. 2014 Nov 25;12:215.
- 69 Liu S, Choi HK, Ford E, Song Y, Klevak A, Buring JE, et al. A Prospective Study of Dairy Intake and the Risk of Type 2 Diabetes in Women. Diabetes Care. 2006;29(7):1579–84.
- 70 Gijsbers L, Ding E, Malik V, de Goede J, Geleijnse J, Soedamah-Muthu S. Consumption of dairy foods and diabetes incidence: a doseresponse meta-analysis of observational studies. Am J Clin Nutr. 2016;103(4):1111-1124.
- 71 Charteris, Charteris, Kelly, Morelli, Collins. Development and application of an in vitro methodology to determine the transit

tolerance of potentially probiotic Lactobacillus and Bifidobacterium species in the upper human gastrointestinal tract. J Appl Microbiol. 1998;84(5):759–68.

- 72 Bianchi-Salvador B, Gotti M, Brughera F, Polinelli U. Etude sur les variations de la flore lactique et bifide intestinale par rapport à l'administration des cellules lactiques du yaourt. Lait. 1978;58(571-572):17–42.
- 73 Elli M, Callegari ML, Ferrari S, Bessi E, Cattivelli D, Soldi S, et al. Survival of yogurt bacteria in the human gut. Appl Environ Microbiol. 2006 Jul;72(7):5113–7. 110.
- 74 Mater DDG, Bretigny L, Firmesse O, Flores M-J, Mogenet A, Bresson J-L, et al. Streptococcus thermophilus and Lactobacillus delbrueckii subsp. bulgaricus survive gastrointestinal transit of healthy volunteers consuming yogurt. FEMS Microbiol Lett. 2005 Sep 15;250(2):185–7.
- 75 Lisko DJ, Johnston GP, Johnston CG. Effects of Dietary Yogurt on the Healthy Human Gastrointestinal (GI) Microbiome. Microorganisms. 2017 Feb 15;5(1).
- 76 Filteau M, Matamoros S, Savard P, Roy, D. Molecular monitoring of fecal microbiota in healthy adults following probiotic yogurt intake. PharmaNutrition 2013, 1, 123–129.
- 77 Rohde CL, Bartolini V, Jones N. The use of probiotics in the prevention and treatment of antibiotic-associated diarrhea with special interest in Clostridium difficile-associated diarrhea. Nutr Clin Pract. 2009 Feb;24(1):33–40.
- 78 Savaiano DA. Lactose digestion from yoghurt: mechanism and relevance. Am J Clin Nutr 2014;99:1251S-5S.
- 79 Martini MC, Smith DE, Savaiano DA. Lactose digestion from flavored and frozen yogurts, ice milk, and ice cream by lactase-deficient persons. *Am J Clin Nutr* 1987;46:636–40.
- 80 CSIRO White paper. Dairy Food for People with Lactose Intolerance. Dairy Health. [Cited 03.10.2019]. Available from: http://dairyhealth. com.au/dairy-and-health/lactose-intolerance/lactose-intolerancewhite-paper
- 81 de Oliveira Otto MC, Nettleton JA, Lemaitre RN, Steffen LM, Kromhout D, Rich SS, et al. Biomarkers of dairy fatty acids and risk of cardiovascular disease in the Multi-ethnic Study of Atherosclerosis. J Am Heart Assoc. 2013 Jul 18;2(4):e000092.
- 82 Chen M, Li Y, Sun Q et al. Dairy fat and risk of cardiovascular disease in 3 cohorts of US adults. Am J Clin Nutr. 2016; 104(5):1209–1217.
- 83 Wu & Sun (2017) Consumption of Yogurt and the Incident Risk of Cardiovascular Disease: A Meta-Analysis of Nine Cohort Studies. Nutrients 2017, 9, 315.
- 84 Boelsma E, Kloek J. Lactotripeptides and antihypertensive effects: a critical review. Br J Nutr. 2009 Mar;101(6):776–86.
- 85 Soedamah-Muthu SS, Verberne LDM, Ding EL, Engberink MF, Geleijnse JM. Dairy consumption and incidence of hypertension: a doseresponse meta-analysis of prospective cohort studies. Hypertension. 2012 Nov;60(5):1131–7.
- 86 Lana A, Banegas JR, Guallar-Castillón P, Rodríguez-Artalejo F, Lopez-Garcia E. Association of Dairy Consumption and 24-Hour Blood Pressure in Older Adults with Hypertension. Am J Med. 2018 Oct;131(10):1238–49.
- 87 Tavani A, Gallus S, Negri E, La Vecchia C. Milk, dairy products, and coronary heart disease. J Epidemiol Community Health. 2002; 56(6): 471-2.
- 88 Laird E, Molloy AM, McNulty H, Ward M, McCarroll K, Hoey L, et al. Greater yogurt consumption is associated with increased bone mineral density and physical function in older adults. Osteoporos Int. 2017 Aug;28(8):2409–19.
- 89 Sahni S, Tucker KL, Kiel DP, Quach L, Casey VA, Hannan MT. Milk and yogurt consumption are linked with higher bone mineral density but not with hip fracture: the Framingham Offspring Study. Arch Osteoporos. 2013;8(1-2).
- 90 Jha RM, Mithal A, Malhotra N, Brown EM. Pilot case-control investigation of risk factors for hip fractures in the urban Indian population. BMC Musculoskelet Disord. 2010 Mar 14;11:49.
- 91 Bian S, Hu J, Zhang K, Wang Y, Yu M, Ma J. Dairy product consumption and risk of hip fracture: a systematic review and meta-analysis. BMC Public Health. 2018 Jan 22;18(1):165.
- 92 World Health Organisation. Guideline: Sugars intake for adults and children. Geneva 2015. [Cited 2019 Oct 01]. Available from: http://www. who.int/nutrition/publications/guidelines/sugars\_intake/en/.



Dairy Australia Limited ABN 60 105 227 987 Level 3, HWT Tower 40 City Road, Southbank Vic 3006 Australia T +61 3 9694 3777 F +61 3 9694 3733 E enquiries@dairyaustralia.com.au dairyaustralia.com.au

Disclaimer

The content of this publication including any statements regarding future matters (such as the performance of the dairy industry or initiatives of Dairy Australia) is based on information available to Dairy Australia at the time of preparation. Dairy Australia does not guarantee that the content is free from inadvertent errors or omissions and accepts no liability for your use of or reliance on this document. You should always make your own inquiries and obtain professional advice before using or relying on the information provided in this publication, as that information has not been prepared with your specific circumstances in mind and may not be current after the date of publication.

© Dairy Australia Limited 2020. All rights reserved.